

CHILLWATER FAN COIL

FEATURES

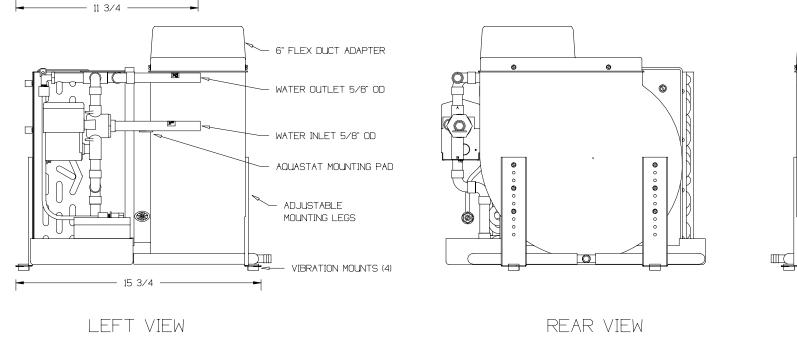
- □ High capacity squirrel cage blower is designed for quiet operation with flexible duct systems.
- □ Flexible duct connector installed on the unit. This connector also adapts to Aqua-Air AT series adapter duct tees.
- □ Three way motorized water valve is pre-installed on the unit. A separate valve assembly is not necessary.
- Dual condensate outlets on the drain pan are factory connected into a common 1/2" hose barb tee for ease of installation.
- U Vertically adjustable mounting legs with rubber vibration pads and mounting screws.
- □ The air bleeder is mounted on the end of a 12" plastic tube for easy access during commissioning of the system.
- □ All surfaces that might have condensate form on them are covered in 1/8" thick foam insulation.
- Units available for 115/1/60, 100/1/50, 208-230/1/60 and 200-220/1/50 power inputs.
- Aqua-Air BH series blower heaters bolt directly to the discharge of the blower.

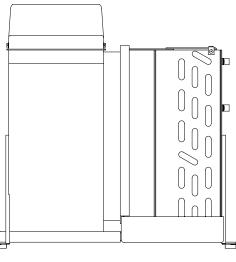
SPECIFICATIONS	AQOCW-12	AQOCW-16	AQOCW-18
COOLING CAPACITY	12,000 BTU/HR	16,000 BTU/HR	18,000 BTU/HR
	3,024 KCAL/HR	4,032 KCAL/HR	4,536 KCAL/HR
AIR FLOW CAPACITY	400 CFM	530 CFM	600 СFM
	680 M³H	900 M³H	1019 М³Н
WEIGHT	32 LBS	32 LBS	33 LBS
	14.5 KGS	14.5 KGS	15 KGS
AMPERAGE DRAW	2.7 @ 115-1-60 1.4 @ 230-1-60	4.0 @ 115-1-60 2.0 @ 230-1-60	4.0 @ 230-1-60
POWER CONSUMPTION	311 W	460 W	920 W
MINIMUM RETURN AIR	120 in²	144 in²	156 in²
GRILLE SIZE	774 cm²	929 cm²	1006 cm²
MINIMUM SUPPLY AIR	60 in ²	72 in²	78 in ²
GRILLE SIZE	387 cm ²	465 cm²	503 cm ²
FLEX DUCT CONNECTOR	6"	6"	7"
CHILLWATER INLET / OUTLET	5/8" OD	5/8" OD	5/8" OD
SIZE	16 mm OD	16 mm OD	16 mm OD
MAXIMUM DUCT HEATER	2 Kw	3Kw	3Kw

ADD "C" TO THE END OF THE MODEL NUMBER FOR A 208-230/1/60 UNIT, "CK" FOR A 200-220/1/50 UNIT

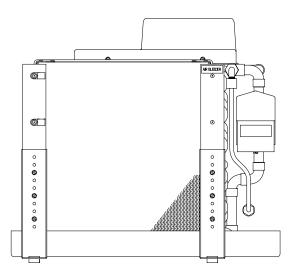
I:\WORDPERFECT\80940.WPD

AQUA-AIR MANUFACTURING, division of the James D. Nall Co., Inc. 1050 East 9th Street, Hialeah, Florida 33010 U.S.A. Ph. 305-884-8363 Fax 305-883-8549 Email sales@aquaair.com





RIGHT VIEW



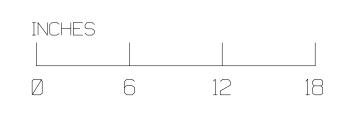
ROTATABLE M BLOWER James D. Nall Manue FLA CONDESATE DRAIN 1/2" OD 23ØVAC

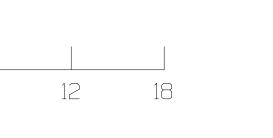
TOP VIEW

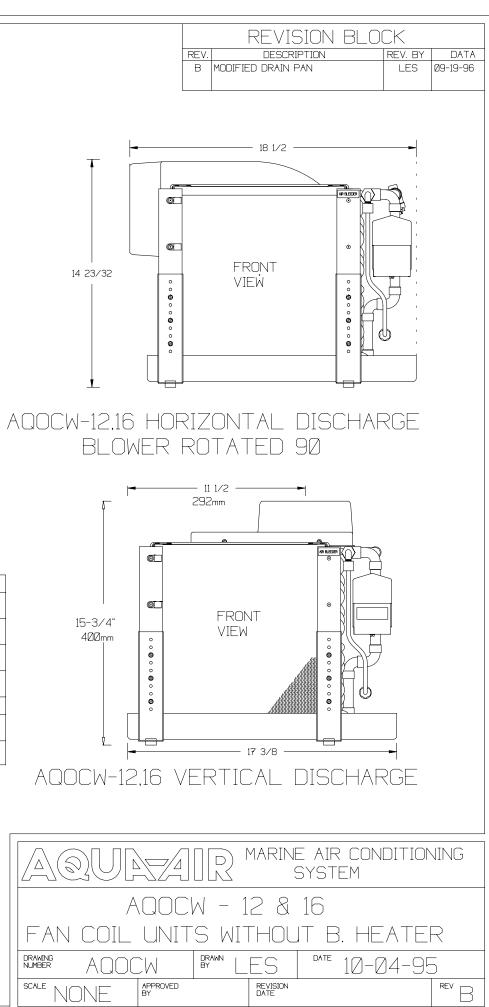
SPECIFICATION		AQOCW-12	AQOCW-16
	TU/HR	12.000	16.000
	AL/HR	3.024	4032
AIR CAPACITY	CFM	400	533
	CMH	680	9Ø6
WEIGHT	LBS	32	32
	KGS	14.5	14.5
AMPERAGE DRAW	115V	2.7	4.Ø
	23ØV	1.4	2.Ø
POWER CONSUMPTION		311	311
MIN. RETURN	SQ.IN.	120	144
AIR SIZE	SQ.MM.	774	929
MIN. SUPPLY	SQ.IN.	6Ø	72
AIR SIZE	SQ.MM.	387	465

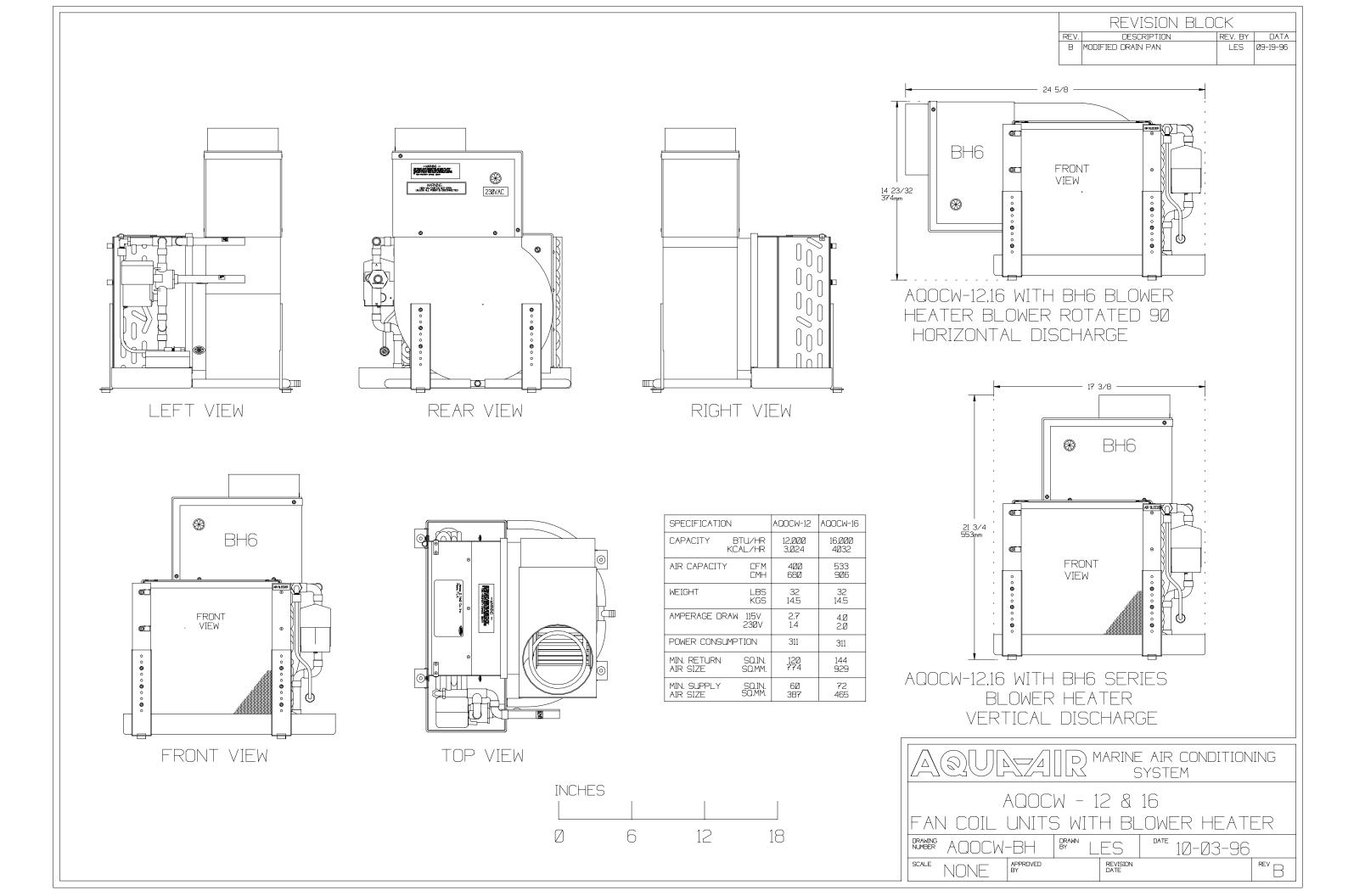
DRAWING NUMBER

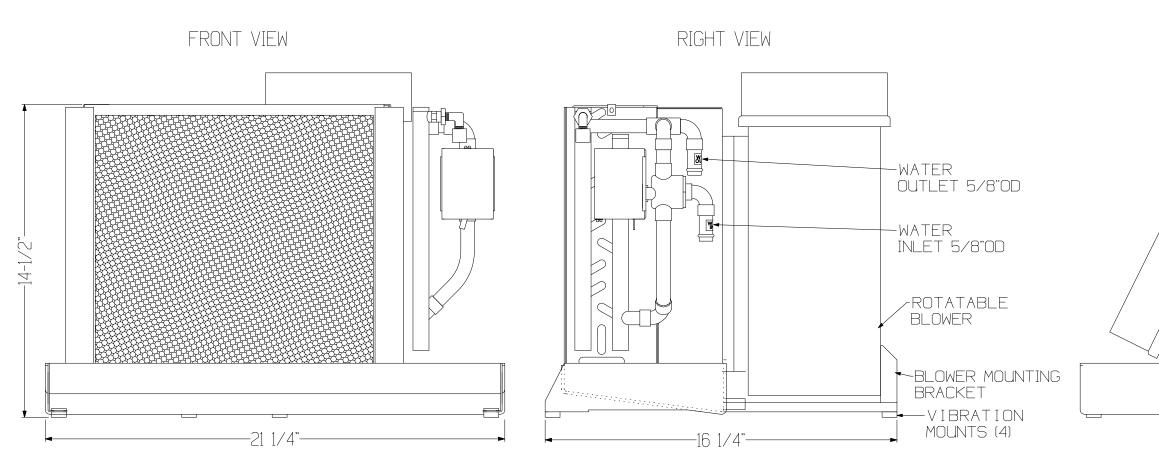


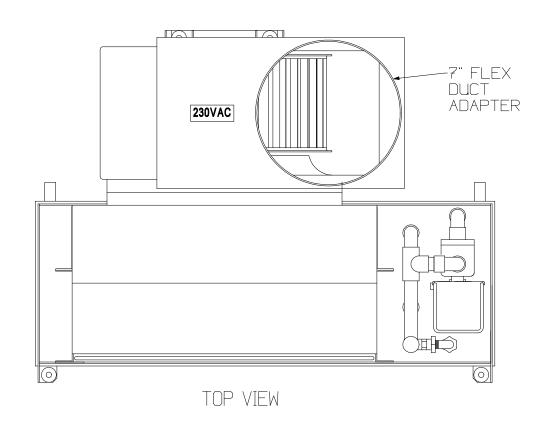




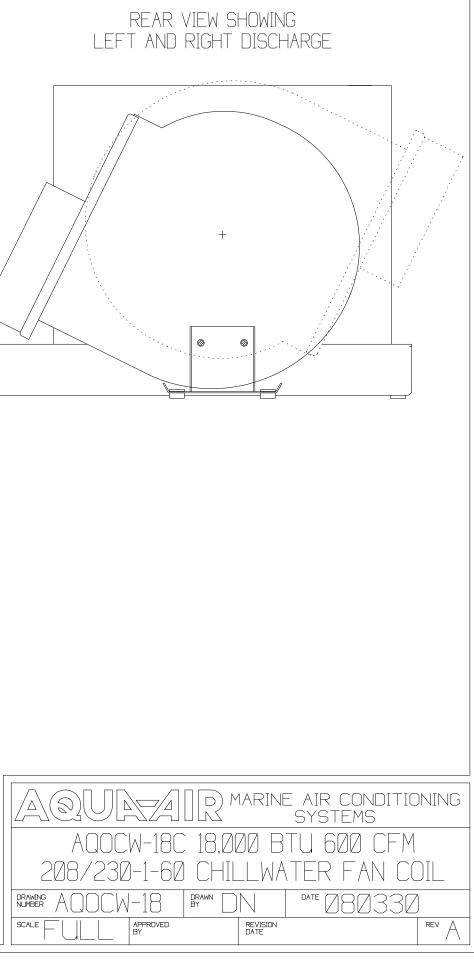


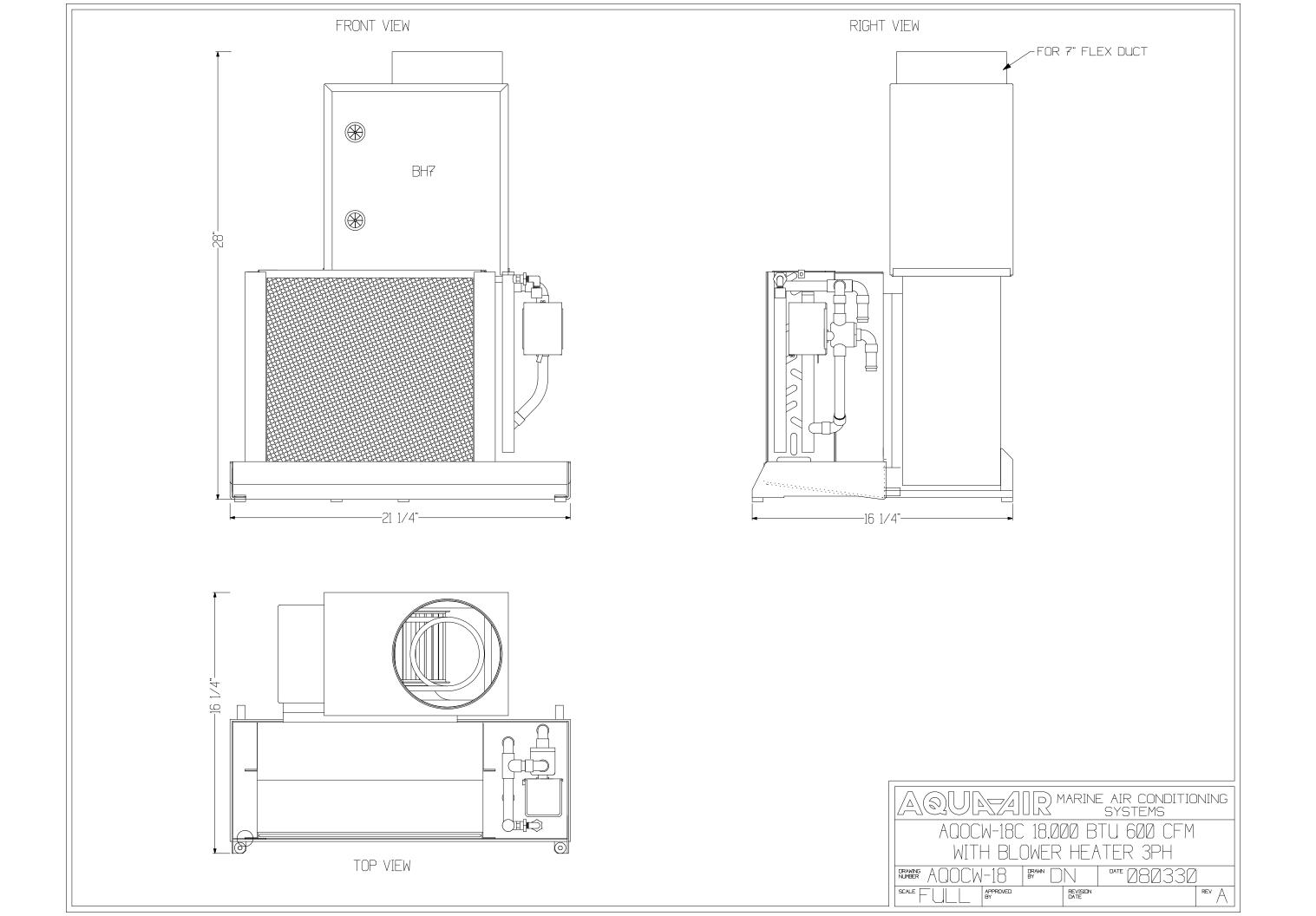






MODEL: AQOCW-18C BTU/H: 18,000 CFM: 600 GPM: 4.5 POWER: 208/230-1-60 FAN AMPS: 4.0 A HOSE ADAPTER: 7" CHILLWATER: 5/8" OD HOSE BARB DRAIN: 1/2" OD RETURN AIR: 156 sq. in. SUPPLY AIR: 78 sq. in.





WIRING SCHEMATICS

